



1

Master Controller Series

MTB2000 Product Specifications



Web:www.mooncell.com.cn1Skype:cheersnigelADD:1st Floor, Comprehensive Building, Baoshi South Road, Shiyan Town,Baoan District, Shenzhen, PRC



1 Product Overview

Product Introduction

Mooncell MTB2000 has its capability of receiving a variety of video signals, ultra high-definition 4KX2K image processing and sending capability; it can send the processed video to the led screen through the Ethernet Port and fiber port; with strong processing ability, super reliability and high cost performance.

Product Features

- > Varieties of input interface: 1X DP 1.2 Input; 1X HDMI2.0 Input; 1X Audio Input
- Varieties of Output Interface: 20X Gigabyte Ethernet Port Output;4X Optical Fiber Bidirectional Duplex Transmission, 1X HDMI Loop Output.
- Multiple Communication Control Methods: 1X USB Port; 1X Serial Port; 1X 100 Megabyte Ethernet Port..
- > It supports Ethernet Port Loop Dual Backup, Dual Master Controller Backup.
- > It supports to have multiple preset resolutions; and the user defined resolution is supported.
- ▶ It is compatible with 30HZ,50HZ,60HZ,120HZ and other Frame Rate Input.
- It supports the upper computer software to detect the operating parameters and status of the sending card.
- > It supports to read the configurations back from where it was stored (configuration read back)
- > It supports to detect the error rates of the gigabyte network.

Application Scenarios

Mooncell MTB2000 is with powerful video processing and sending ability which has been widely used in various application scenarios such as: Stage, Conference, Event, Exhibition, Highend Rental and Small Pixel Pitch Led Displays.



2Product Parameters

Basic Parameters

Loading Capacity	1 Network Port	650 Thousand Pixels
	Entire Unit	10.04 Million Pixels
Loading Range	Width	128—4096 Pixels
	Height	64—4096 Pixels
	Width /entire unit	128-7680 pixels
	Height/entire unit	64-7680 pixels
Shift Range	Width	0—7679 Pixels
	Height	0—7679 Pixels

3

Hardware Introduction

Web:www.mooncell.com.cn Skype:cheersnigel ADD:1st Floor, Comprehensive Building, Baoshi South Road, Shiyan Town, Baoan District, Shenzhen, PRC





4

Front Panel

Web:www.mooncell.com.cn Skype:cheersnigel ADD:1st Floor,Comprehensive Building, Baoshi South Road,Shiyan Town, Baoan District, Shenzhen,PRC



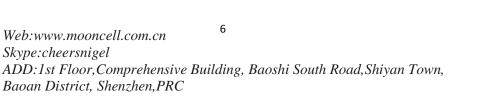
Front	Front Panel Illustration				
#	Name	Illustration			
1	ON/OFF	Power On/Off for Master Controller			
2	LCD Indicator	To show the current status of the device and to set the menu item parameters			
		When it's in the Main Interface, Press the Knob to enter the Menu Operation Interface.			
3	Rotating Knob	When in the Menu Operation Interface, rotate the knob to select the menu, press the knob to select the current menu or enter sub-menu			
4	ESC	Exit the current menu or operation.			

Front Panel Illustration

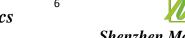
Backside Panel



Backside Panel Illustration				
Input Interface				
Interface	QTY	Illustration		
AUDIO	1	3.5mm Audio Input Interface		
DP1.2	1	The maximum resolution 3840x2160@60Hz,downwards compatible. The maximum width of the graphics card is 7680, and the maximum height is 7680.		
HDMI2.0	The maximum resolution 3840x2160@60Hz,downward			
OUTPUT Interface				
Interface	QTY	Illustration		



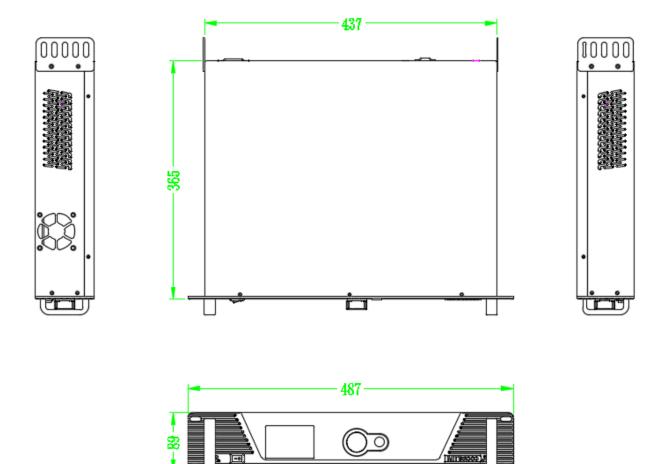
Ethernet Port	20	20 x Gigabyte Ethernet Port Output, The loading capacity could reach up to 10.04 million pixels. The maximum loading capacity for 1 single network port: When the input source is 8 bit then its gonna be 650 thousand pixels.	
Optical Fiber	4	10G Optical Fiber Interface when it's for output end: OPT1, OPT2 are the main outputs; OPT3, OPT4 are the subsidiary outputs: When it's for input end: OPT1, OPT2 are main inputs; OPT3, OPT4 are subsidiary inputs;	
Control Interface	2		
Interface	QTY	Illustration	
USB (square)	1	to connect to the PC end	
<i>RS232</i>	1	<i>1x DB9 interface to connect the central control devices.</i>	
LAN	1	100M megabyte Interface for Local Area Network Communication	
Extension Ports			
SD	1	Connect the SD Card/Saving the parameters/ Retrieve the parameters from the SD Card when the device is replaced	
3D	1	The reserved interface(to connected the 3D Transmitter, it needs to be customized according to the requirements)	
SENSOR	1	To connect the light sensor to get the automatic light adjustment function	
Power Interface	-		
Interface	QTY	Illustration	
Power Port	1	AC-100-240V-50/60HZ AC Power Connector	







Dimensions



Web:www.mooncell.com.cn7Skype:cheersnigelADD:1st Floor, Comprehensive Building, Baoshi South Road, Shiyan Town,Baoan District, Shenzhen, PRC



3Product Specifications

Specifications

Electric Parameters	Input Voltage	AC-100-240V-50/60HZ	
Electric Parameters	Rated Power	70W	
	Operating Temperature	-20 °C - 70 °C	
Operating Environment	On anglin a Unui dita	10%RH-90%RH No	
	Operating Humidity	Solidification	
Dimensions(Device)	487mmX365mmX89mm(Length x Width x Height)	
Dimensions (Carton)	565 ×445 ×185mm		
Net Weight	6.2Kg		
Daakaajina	1 x MTB2000. Peripherals: 1x USB Cable, 1x HDMI		
Packaging	Cable, 1x DP Cable. 1x Certificate		

Precautions

- 1. High voltage danger: The working voltage of this product is AC -100V~240V.
- 2. It is forbidden to immerse conductive objects such as liquids and metal fragments into the equipment to avoid safety accidents.
- 3. Please use the equipment in a dry and clean environment.